



Join the FUN!



## USE THESE STEP BY STEP INSTRUCTIONS TO MAKE SOMETHING WONDERFUL!






You will need card, tape, scissors, string or twine & your collected twigs!






Cut your card into strips and attach together with tape to make a thick headband to go round your head.




Go through yo

Go through your twigs and lay them out with spaces in between. Then tape them down.



04

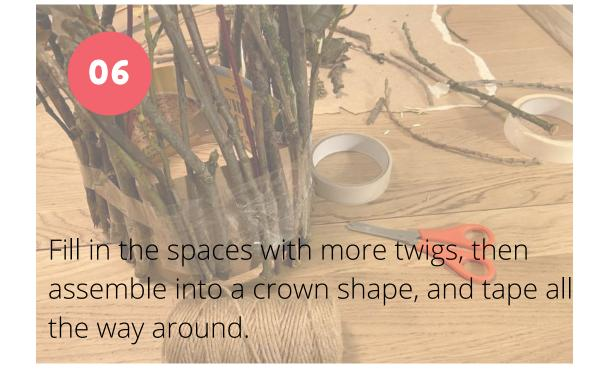





05



Add more and group together 3 or 4 twigs and tape down securely pressing down the tape either side of the twigs.





07



Wrap string or twine around the base of your crown to cover over the tape. Cut the string, tuck it in and secure with a piece of tape.



Wear and be fabulous person of the forest!

(fur is fake)

